#1 Kindergarten Year



The WA Curriculum Says:

Recite number names in order, initially to 5, then to 10 consistently.

What this means

- Count aloud from 1 to 5.
- Count aloud from 1 to 10.

Activity Idea

 Sing and act out nursery rhymes: eg "One, two, three, four, five once I caught a fish alive..."

Extension

- Count forward to 10 starting at a different number: 6, 7, 8, 9, 10
- Count backwards from 10 to 1.

Quick Curriculum Guide K

www.drpaulswan.com.au

#1 Kindergarten Year



The WA Curriculum Says:

Recite number names in order, initially to 5, then to 10 consistently.

What this means

- · Count aloud from 1 to 5.
- Count aloud from 1 to 10.

Activity Idea

 Sing and act out nursery rhymes: eg "One, two, three, four, five once I caught a fish alive..."

Extension

- Count forward to 10 starting at a different number: 6, 7, 8, 9, 10
- Count backwards from 10 to 1.

Quick Curriculum Guide K.

www.drpaulswarr.com.au



#1 Kindergarten Year



The WA Curriculum Says:

Recite number names in order, initially to 5, then to 10 consistently.

What this means

- Count aloud from 1 to 5.
- Count aloud from 1 to 10.

Activity Idea

 Sing and act out nursery rhymes: eg "One, two, three, four, five once I caught a fish alive..."

Extension

- Count forward to 10 starting at a different number: 6, 7, 8, 9, 10
- Count backwards from 10 to 1.

Quick Curriculum Guide K

www.drpaulswart.com.au

#1 Kindergarten Year



The WA Curriculum Says:

Recite number names in order, initially to 5, then to 10 consistently.

What this means

- Count aloud from 1 to 5.
- · Count aloud from 1 to 10.

Activity Idea

 Sing and act out nursery rhymes: eg "One, two, three, four, five once I caught a fish alive..."

Extension

- Count forward to 10 starting at a different number: 6, 7, 8, 9, 10
- Count backwards from 10 to 1.

Quick Curriculum Guide K

www.drpaulswan.com.au



#1 Kindergarten Year



The WA Curriculum Says:

Recite number names in order, initially to 5, then to 10 consistently.

What this means

- Count aloud from 1 to 5.
- Count aloud from 1 to 10.

Activity Idea

 Sing and act out nursery rhymes: eg "One, two, three, four, five once I caught a fish alive..."

Extension

- Count forward to 10 starting at a different number: 6, 7, 8, 9, 10
- Count backwards from 10 to 1.

Quick Curriculum Guide K

www.drpaulswart.com.au

#1 Kindergarten Year



The WA Curriculum Says:

Recite number names in order, initially to 5, then to 10 consistently.

What this means

- Count aloud from 1 to 5.
- · Count aloud from 1 to 10.

Activity Idea

 Sing and act out nursery rhymes: eg "One, two, three, four, five once I caught a fish alive..."

Extension

1

- Count forward to 10 starting at a different number: 6, 7, 8, 9, 10
- Count backwards from 10 to 1.

Quick Curriculum Guide K



#2 Kindergarten Year



The WA Curriculum Says:

Know that numbers always happen in a conventional order (stable order).

What this means

- Apply counting from 1 to 5 using objects.
- Apply counting from 1 to 10 using objects.

Activity Idea

Count aloud as you walk up steps.

Tip: Integrate other counting principles. E.g. say one number with each step, at the top relate this to the total, "We walked up 8 steps."

Quick Curriculum Guide K

www.drpaulswan.com.au 2.

#2 Kindergarten Year



The WA Curriculum Says:

Know that numbers always happen in a conventional order (stable order).

What this means

- Apply counting from 1 to 5 using objects.
- Apply counting from 1 to 10 using objects.

Activity Idea

Count aloud as you walk up steps.

Tip: Integrate other counting principles. E.g. say one number with each step, at the top relate this to the total, "We walked up 8 steps."

Quick Curriculum Guide K

www.drpaulswan.com.au 2



#2 Kindergarten Year



The WA Curriculum Says:

Know that numbers always happen in a conventional order (stable order).

What this means

- Apply counting from 1 to 5 using objects.
- Apply counting from 1 to 10 using objects.

Activity Idea

Count aloud as you walk up steps.

Tip: Integrate other counting principles. E.g. say one number with each step, at the top relate this to the total, "We walked up 8 steps."

Quick Curriculum Guide K.

www.drpaulswan.com.au

#2 Kindergarten Year



The WA Curriculum Says:

Know that numbers always happen in a conventional order (stable order).

What this means

- Apply counting from 1 to 5 using objects.
- Apply counting from 1 to 10 using objects.

Activity Idea

Count aloud as you walk up steps.

Tip: Integrate other counting principles. E.g. say one number with each step, at the top relate this to the total, "We walked up 8 steps."

Quick Curriculum Guide K.

www.drpaulswan.com.au



#2 Kindergarten Year



The WA Curriculum Says:

Know that numbers always happen in a conventional order (stable order).

What this means

- Apply counting from 1 to 5 using objects.
- Apply counting from 1 to 10 using objects.

Activity Idea

Count aloud as you walk up steps.

Tip: Integrate other counting principles. E.g. say one number with each step, at the top relate this to the total, "We walked up 8 steps."

Quick Curriculum Guide K.

www.drpaulswan.com.au 2

#2 Kindergarten Year



The WA Curriculum Says:

Know that numbers always happen in a conventional order (stable order).

What this means

- Apply counting from 1 to 5 using objects.
- Apply counting from 1 to 10 using objects.

Activity Idea

Count aloud as you walk up steps.

Tip: Integrate other counting principles. E.g. say one number with each step, at the top relate this to the total, "We walked up 8 steps."

Quick Curriculum Guide K.



#3 Kindergarten Year



The WA Curriculum Says:

Count objects by using one to one correspondence.

What this means

 Match the counting names to the items being counted. Only count each object once.

Activity Idea

 Line up a family of toys, between 4 and 10. Say to the child, "I wonder how many plates we would need if we gave one plate to each toy. [Pause]. I know, let's given them each one plate and count as we go."

Ouick Curriculum Guide K

www.droaulswart.com.au

#3 Kindergarten Year



The WA Curriculum Says:

Count objects by using one to one correspondence.

What this means

 Match the counting names to the items being counted. Only count each object once.

Activity Idea

 Line up a family of toys, between 4 and 10. Say to the child, "I wonder how many plates we would need if we gave one plate to each toy. [Pause]. I know, let's given them each one plate and count as we go."

Quick Curriculum Guide K

www.droaulswarr.com.au



#3 Kindergarten Year



The WA Curriculum Says:

Count objects by using one to one correspondence.

What this means

 Match the counting names to the items being counted. Only count each object once.

Activity Idea

 Line up a family of toys, between 4 and 10. Say to the child, "I wonder how many plates we would need if we gave one plate to each toy. [Pause]. I know, let's given them each one plate and count as we go."

Quick Curriculum Guide K

www.drpaulswart.com.au

#3 Kindergarten Year



The WA Curriculum Says:

Count objects by using one to one correspondence.

What this means

 Match the counting names to the items being counted. Only count each object once.

Activity Idea

 Line up a family of toys, between 4 and 10. Say to the child, "I wonder how many plates we would need if we gave one plate to each toy. [Pause]. I know, let's given them each one plate and count as we go."

Quick Curriculum Guide K

www.drpaulswart.com.au



#3 Kindergarten Year



The WA Curriculum Says:

Count objects by using one to one correspondence.

What this means

 Match the counting names to the items being counted. Only count each object once.

Activity Idea

 Line up a family of toys, between 4 and 10. Say to the child, "I wonder how many plates we would need if we gave one plate to each toy. [Pause]. I know, let's given them each one plate and count as we go."

Quick Curriculum Guide K

www.drpaulswart.com.au 2

#3 Kindergarten Year



The WA Curriculum Says:

Count objects by using one to one correspondence.

What this means

 Match the counting names to the items being counted. Only count each object once.

Activity Idea

 Line up a family of toys, between 4 and 10. Say to the child, "I wonder how many plates we would need if we gave one plate to each toy. [Pause]. I know, let's given them each one plate and count as we go."

Quick Curriculum Guide K



#4 Kindergarten Year



The WA Curriculum Says:

Name the last number in the count that represents how many in the set (cardinal value).

What this means

· When counting a set of objects the last number name said tells you how many objects there are in total. E.g. 1, 2, 3, 4, 5, "There are five objects".

Activity Idea

After counting a set of objects ask "So how many are there altogether?" If the child goes to recount stop them and say, "Last time what was the last number you said? Now guess how many you think there will be." This will reinforce the link.

Quick Curriculum Guide K

www.drpaulswart.com.au 2.

#4 Kindergarten Year



The WA Curriculum Says:

Name the last number in the count that represents how many in the set (cardinal value).

What this means

· When counting a set of objects the last number name said tells you how many objects there are in total. E.g. 1, 2, 3, 4, 5, "There are five objects".

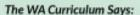
Activity Idea

 After counting a set of objects ask "So how many are there altogether?" If the child goes to recount stop them and say, "Last time what was the last number you said? Now guess how many you think there will be." This will reinforce the link.

Quick Curriculum Guide K

www.drpaulswarr.com.au 2

#4 Kindergarten Year



Name the last number in the count that represents how many in the set (cardinal value).

What this means

 When counting a set of objects the last number name said tells you how many objects there are in total. E.g. 1, 2, 3, 4, 5, "There are five objects".

Activity Idea

After counting a set of objects ask "So how many are there altogether?" If the child goes to recount stop them and say, "Last time what was the last number you said? Now guess how many you think there will be." This will reinforce the link.

Quick Curriculum Guide K.

www.droaulswan.com.au

#4 Kindergarten Year

The WA Curriculum Says:

Name the last number in the count that represents how many in the set (cardinal value).

What this means

 When counting a set of objects the last number name said tells you how many objects there are in total. E.g. 1, 2, 3, 4, 5, "There are five objects".

Activity Idea

After counting a set of objects ask "So how many are there altogether?" If the child goes to recount stop them and say, "Last time what was the last number you said? Now guess how many you think there will be." This will reinforce the link.

Ouick Curriculum Guide K

www.droaulswari.com.au

#4 Kindergarten Year



The WA Curriculum Says:

Name the last number in the count that represents how many in the set (cardinal value).

What this means

· When counting a set of objects the last number name said tells you how many objects there are in total. E.g. 1, 2, 3, 4, 5, "There are five objects".

Activity Idea

 After counting a set of objects ask "So how many are there altogether?" If the child goes to recount stop them and say, "Last time what was the last number you said? Now guess how many you think there will be." This will reinforce the link.

Quick Curriculum Guide K

www.drpaulswart.com.au 2

#4 Kindergarten Year



The WA Curriculum Says:

Name the last number in the count that represents how many in the set (cardinal value).

What this means

 When counting a set of objects the last number name said tells you how many objects there are in total. E.g. 1, 2, 3, 4, 5, "There are five objects".

Activity Idea

 After counting a set of objects ask "So how many are there altogether?" If the child goes to recount stop them and say, "Last time what was the last number you said? Now guess how many you think there will be." This will reinforce the link.

Quick Curriculum Guide K



#5 Kindergarten Year

The WA Curriculum Says:

Begin to understand that the starting point and order in which you count them does not affect how many (order irrelevance).

What this means

 You can start counting at any point in the collection, such as in the middle, and you will still end up with the same total.

Activity Idea

 Ask children to check their counting by counting a different way. E.g. "Check there are 7 teddy bears, but this time start with the red one in the middle?" Model counting from different directions and starting points.

Quick Curriculum Guide K

www.drpaulswan.com.au

#5 Kindergarten Year

The WA Curriculum Says:

Begin to understand that the starting point and order in which you count them does not affect how many (order irrelevance).

What this means

 You can start counting at any point in the collection, such as in the middle, and you will still end up with the same total.

Activity Idea

 Ask children to check their counting by counting a different way. E.g. "Check there are 7 teddy bears, but this time start with the red one in the middle?" Model counting from different directions and starting points.

Quick Curriculum Guide K

www.drpaulswan.com.au



#5 Kindergarten Year

The WA Curriculum Says:

Begin to understand that the starting point and order in which you count them does not affect how many (order irrelevance).

What this means

 You can start counting at any point in the collection, such as in the middle, and you will still end up with the same total.

Activity Idea

 Ask children to check their counting by counting a different way. E.g. "Check there are 7 teddy bears, but this time start with the red one in the middle?" Model counting from different directions and starting points.

Quick Curriculum Guide K

www.drpaulswan.com.au

#5 Kindergarten Year

The WA Curriculum Says:

Begin to understand that the starting point and order in which you count them does not affect how many (order irrelevance).

What this means

 You can start counting at any point in the collection, such as in the middle, and you will still end up with the same total.

Activity Idea

 Ask children to check their counting by counting a different way. E.g. "Check there are 7 teddy bears, but this time start with the red one in the middle?" Model counting from different directions and starting points.

Quick Curriculum Guide K

www.drpaulswan.com.au



#5 Kindergarten Year

The WA Curriculum Says:

Begin to understand that the starting point and order in which you count them does not affect how many (order irrelevance).

What this means

 You can start counting at any point in the collection, such as in the middle, and you will still end up with the same total.

Activity Idea

 Ask children to check their counting by counting a different way. E.g. "Check there are 7 teddy bears, but this time start with the red one in the middle?" Model counting from different directions and starting points.

Quick Curriculum Guide K

www.drpaulswan.com.au

#5 Kindergarten Year

The WA Curriculum Says:

Begin to understand that the starting point and order in which you count them does not affect how many (order irrelevance).

What this means

 You can start counting at any point in the collection, such as in the middle, and you will still end up with the same total.

Activity Idea

 Ask children to check their counting by counting a different way. E.g. "Check there are 7 teddy bears, but this time start with the red one in the middle?" Model counting from different directions and starting points.

Quick Curriculum Guide K



#6 Kindergarten Year

The WA Curriculum Says:

Begin to understand that the arrangement, size or differences of the objects doesn't affect how many (abstraction).

What this means

- Children will at first count objects that are similar.
 Later they will count collections of different objects.
- Later still, they will count unseen objects.

Activity Ideas

- · Count a set of objects that differ (e.g. in size).
- Count things that cannot be seen such as claps or stomps.

Quick Curriculum Guide K

www.drpaulswan.com.au 2.

#6 Kindergarten Year

The WA Curriculum Says:

Begin to understand that the arrangement, size or differences of the objects doesn't affect how many (abstraction).

What this means

- Children will at first count objects that are similar.
 Later they will count collections of different objects.
- Later still, they will count unseen objects.

Activity Ideas

- Count a set of objects that differ (e.g. in size).
- Count things that cannot be seen such as claps or stomps.

Quick Curriculum Guide K

www.drpaulswan.com.au 2



#6 Kindergarten Year

The WA Curriculum Says:

Begin to understand that the arrangement, size or differences of the objects doesn't affect how many (abstraction).

What this means

- Children will at first count objects that are similar.
 Later they will count collections of different objects.
- Later still, they will count unseen objects.

Activity Ideas

- · Count a set of objects that differ (e.g. in size).
- Count things that cannot be seen such as claps or stomps.

Quick Curriculum Guide K

www.drpaulswan.com.au

#6 Kindergarten Year

The WA Curriculum Says:

Begin to understand that the arrangement, size or differences of the objects doesn't affect how many (abstraction).

What this means

- Children will at first count objects that are similar.
 Later they will count collections of different objects.
- Later still, they will count unseen objects.

Activity Ideas

- · Count a set of objects that differ (e.g. in size).
- Count things that cannot be seen such as claps or stomps.

Quick Curriculum Guide K

www.drpaulswan.com.au



#6 Kindergarten Year

The WA Curriculum Says:

Begin to understand that the arrangement, size or differences of the objects doesn't affect how many (abstraction).

What this means

- Children will at first count objects that are similar.
 Later they will count collections of different objects.
- Later still, they will count unseen objects.

Activity Ideas

- Count a set of objects that differ (e.g. in size).
- Count things that cannot be seen such as claps or stomps.

Quick Curriculum Guide K

www.drpaulswan.com.au 2

#6 Kindergarten Year

The WA Curriculum Says:

Begin to understand that the arrangement, size or differences of the objects doesn't affect how many (abstraction).

What this means

- Children will at first count objects that are similar.
 Later they will count collections of different objects.
- Later still, they will count unseen objects.

Activity Ideas

- Count a set of objects that differ (e.g. in size).
- Count things that cannot be seen such as claps or stomps.

Quick Curriculum Guide K



#7 Kindergarten Year



The WA Curriculum Says:

Recognise numerals initially to 5 and then to 10.

What this means

- Children can identify a written number by pointing.
- Children can say the word that matches a written number.

Activity Idea

· "Point to the number four"

4 3 2 1 5

Quick Curriculum Guide K

www.drpaulswart.com.au

#7 Kindergarten Year



The WA Curriculum Says:

Recognise numerals initially to 5 and then to 10.

What this means

- Children can identify a written number by pointing.
- Children can say the word that matches a written number.

Activity Idea

· "Point to the number four"

4 3 2

Quick Curriculum Guide K

www.drpaulswan.com.au

#**7** Kindergarten Year



The WA Curriculum Says:

Recognise numerals initially to 5 and then to 10.

What this means

- Children can identify a written number by pointing.
- Children can say the word that matches a written number.

Activity Idea

"Point to the number four"

4 3 2 1 5

Quick Curriculum Guide K

www.drpaulswan.com.au

#**7** Kindergarten Year



The WA Curriculum Says:

Recognise numerals initially to 5 and then to 10.

What this means

- Children can identify a written number by pointing.
- Children can say the word that matches a written number.

Activity Idea

"Point to the number four"

4 3 2

Quick Curriculum Guide K

www.drpaulswan.com.au

#**7** Kindergarten Year



The WA Curriculum Says:

Recognise numerals initially to 5 and then to 10.

What this means

- Children can identify a written number by pointing.
- Children can say the word that matches a written number.

Activity Idea

· "Point to the number four"

4 3 2 1 5

Quick Curriculum Guide K

www.drpaulswart.com.au

#**7** Kindergarten Year



The WA Curriculum Says:

Recognise numerals initially to 5 and then to 10.

What this means

- Children can identify a written number by pointing.
- Children can say the word that matches a written number.

Activity Idea

· "Point to the number four"

4 3 2 1 5

Quick Curriculum Guide K



#8 Kindergarten Year



The WA Curriculum Says:

Begin to order numbers to 5, then 10.

What this means

- Move written numbers into counting order from 1 to 5, then 1 to 10.
- Start with a couple of numbers out of order.
 Gradually increase the difficulty.

Activity Idea

1-5 cards on a number line (signs, pegs etc.).



Quick Curriculum Guide K

www.drpaulswart.com.au

#8 Kindergarten Year



The WA Curriculum Says:

Begin to order numbers to 5, then 10.

What this means

- Move written numbers into counting order from 1 to 5, then 1 to 10.
- Start with a couple of numbers out of order.
 Gradually increase the difficulty.

Activity Idea

1-5 cards on a number line (signs, pegs etc.).



Quick Curriculum Guide K

www.drpaulswart.com.au

#8 Kindergarten Year



The WA Curriculum Says:

Begin to order numbers to 5, then 10.

What this means

- Move written numbers into counting order from 1 to 5, then 1 to 10.
- Start with a couple of numbers out of order.
 Gradually increase the difficulty.

Activity Idea

1-5 cards on a number line (signs, pegs etc.).



Quick Curriculum Guide K

www.drpaulswan.com.au

#8 Kindergarten Year



The WA Curriculum Says:

Begin to order numbers to 5, then 10.

What this means

- Move written numbers into counting order from 1 to 5, then 1 to 10.
- Start with a couple of numbers out of order.
 Gradually increase the difficulty.

Activity Idea

· 1-5 cards on a number line (signs, pegs etc.).



Quick Curriculum Guide K

www.drpaulswan.com.au

#8 Kindergarten Year



The WA Curriculum Says:

Begin to order numbers to 5, then 10.

What this means

- Move written numbers into counting order from 1 to 5, then 1 to 10.
- Start with a couple of numbers out of order.
 Gradually increase the difficulty.

Activity Idea

1-5 cards on a number line (signs, pegs etc.).



Quick Curriculum Guide K

www.drpaulswan.com.au

#8 Kindergarten Year



The WA Curriculum Says:

Begin to order numbers to 5, then 10.

What this means

- Move written numbers into counting order from 1 to 5, then 1 to 10.
- Start with a couple of numbers out of order.
 Gradually increase the difficulty.

Activity Idea

1-5 cards on a number line (signs, pegs etc.).



Quick Curriculum Guide K

#9 Kindergarten Year



The WA Curriculum Says:

Recall what number is missing in a number line 1 to 10.

What this means

 Identify one missing number from a number line that is numbered from 1 to 10.

Activity Idea



What number has been hidden?

Extension

 Identify missing numbers from 1 to 5, from a sequence of 3 consecutive numbers, where the middle number is missing. E.g. 3, _, 5

Quick Curriculum Guide K

www.drpaulswart.com.au

#9 Kindergarten Year



The WA Curriculum Says:

Recall what number is missing in a number line 1 to 10.

What this means

 Identify one missing number from a number line that is numbered from 1 to 10.

Activity Idea



What number has been hidden?

Extension

 Identify missing numbers from 1 to 5, from a sequence of 3 consecutive numbers, where the middle number is missing. E.g. 3, _, 5

Quick Curriculum Guide K

www.drpaulswart.com.au

G

#9 Kindergarten Year



The WA Curriculum Says:

Recall what number is missing in a number line 1 to 10.

What this means

 Identify one missing number from a number line that is numbered from 1 to 10.

Activity Idea



What number has been hidden?

Extension

 Identify missing numbers from 1 to 5, from a sequence of 3 consecutive numbers, where the middle number is missing. E.g. 3, _, 5

Quick Curriculum Guide K

www.drpaulswart.com.au

#9 Kindergarten Year



The WA Curriculum Says:

Recall what number is missing in a number line 1 to 10.

What this means

 Identify one missing number from a number line that is numbered from 1 to 10.

Activity Idea



What number has been hidden?

Extension

 Identify missing numbers from 1 to 5, from a sequence of 3 consecutive numbers, where the middle number is missing. E.g. 3, _, 5

Quick Curriculum Guide K

www.drpaulswart.com.au



#9 Kindergarten Year



The WA Curriculum Says:

Recall what number is missing in a number line 1 to 10.

What this means

 Identify one missing number from a number line that is numbered from 1 to 10.

Activity Idea



What number has been hidden?

Extension

 Identify missing numbers from 1 to 5, from a sequence of 3 consecutive numbers, where the middle number is missing. E.g. 3, _, 5

Quick Curriculum Guide K

www.drpaulswart.com.au

#9 Kindergarten Year



The WA Curriculum Says:

Recall what number is missing in a number line 1 to 10.

What this means

 Identify one missing number from a number line that is numbered from 1 to 10.

Activity Idea



What number has been hidden?

Extension

 Identify missing numbers from 1 to 5, from a sequence of 3 consecutive numbers, where the middle number is missing. E.g. 3, _, 5

Quick Curriculum Guide K



#10 Kindergarten Year

The WA Curriculum Says:

Partition small numbers (part, part, whole).

What this means

Split a quantity of up to 6 objects into two parts.

Activity Idea

Shake four two-coloured counters (counters that are red on one side and blue on the other) in a cup. Spill them into a photocopy box lid. Say how many red, then how many blue, and how many in total.



Quick Curriculum Guide K

www.drpaulswart.com.au

#10 Kindergarten Year

The WA Curriculum Says:

Partition small numbers (part, part, whole).

What this means

Split a quantity of up to 6 objects into two parts.

Activity Idea

Shake four two-coloured counters (counters that are red on one side and blue on the other) in a cup. Spill them into a photocopy box lid. Say how many red, then how many blue, and how many in total.



Quick Curriculum Guide K

www.drpaulswart.com.au

#10 Kindergarten Year

The WA Curriculum Says:

Partition small numbers (part, part, whole).

What this means

Split a quantity of up to 6 objects into two parts.

Activity Idea

Shake four two-coloured counters (counters that are red on one side and blue on the other) in a cup. Spill them into a photocopy box lid. Say how many red, then how many blue, and how many in total.



Quick Curriculum Guide K

www.drpaulswart.com.au

#**10** Kindergarten Year

The WA Curriculum Says:

Partition small numbers (part, part, whole).

What this means

Split a quantity of up to 6 objects into two parts.

Activity Idea

Shake four two-coloured counters (counters that are red on one side and blue on the other) in a cup. Spill them into a photocopy box lid. Say how many red, then how many blue, and how many in total.



Quick Curriculum Guide K

www.drpaulswart.com.au

#10 Kindergarten Year

The WA Curriculum Says:

Partition small numbers (part, part, whole).

What this means

Split a quantity of up to 6 objects into two parts.

Activity Idea

Shake four two-coloured counters (counters that are red on one side and blue on the other) in a cup. Spill them into a photocopy box lid. Say how many red, then how many blue, and how many in total.



Quick Curriculum Guide K

www.drpaulswart.com.au

#10 Kindergarten Year

The WA Curriculum Says:

Partition small numbers (part, part, whole).

What this means

Split a quantity of up to 6 objects into two parts.

Activity Idea

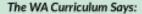
Shake four two-coloured counters (counters that are red on one side and blue on the other) in a cup. Spill them into a photocopy box lid. Say how many red, then how many blue, and how many in total.



Quick Curriculum Guide K



#11 Kindergarten Year



Subitise small quantities of objects or standard patterns on a die.

What this means

- Knowing how many there are, for quantities of 1, 2, or 3 objects, that are randomly arranged without counting.
- Identifying the number of dots on each face of a die without counting.

Activity Idea

Play games with dice.

Quick Curriculum Guide K

www.drpaulswan.com.au

#11 Kindergarten Year

The WA Curriculum Says:

Subitise small quantities of objects or standard patterns on a die.

What this means

- Knowing how many there are, for quantities of 1, 2, or 3 objects, that are randomly arranged without counting.
- Identifying the number of dots on each face of a die without counting.

Activity Idea

Play games with dice.

Quick Curriculum Guide K

www.drpaulswan.com.au



#11 Kindergarten Year

The WA Curriculum Says:

Subitise small quantities of objects or standard patterns on a die.

What this means

- Knowing how many there are, for quantities of 1, 2, or 3 objects, that are randomly arranged without counting.
- Identifying the number of dots on each face of a die without counting.

Activity Idea

Play games with dice.

Quick Curriculum Guide K

www.drpaulswan.com.au

#11 Kindergarten Year

The WA Curriculum Says:

Subitise small quantities of objects or standard patterns on a die.

What this means

- Knowing how many there are, for quantities of 1, 2, or 3 objects, that are randomly arranged without counting.
- Identifying the number of dots on each face of a die without counting.

Activity Idea

Play games with dice.

Quick Curriculum Guide K

www.drpaulswan.com.au



#11 Kindergarten Year

The WA Curriculum Says:

Subitise small quantities of objects or standard patterns on a die.

What this means

- Knowing how many there are, for quantities of 1, 2, or 3 objects, that are randomly arranged without counting.
- Identifying the number of dots on each face of a die without counting.

Activity Idea

Play games with dice.

Quick Curriculum Guide K

www.drpaulswan.com.au

#11 Kindergarten Year

The WA Curriculum Says:

Subitise small quantities of objects or standard patterns on a die.

What this means

- Knowing how many there are, for quantities of 1, 2, or 3 objects, that are randomly arranged without counting.
- Identifying the number of dots on each face of a die without counting.

Activity Idea

Play games with dice.

Quick Curriculum Guide K



#12 Kindergarten Year



The WA Curriculum Says:

Compare collections of objects and describe whether there is more, less, the same or not the same.

What this means

 Given two collections of objects, each collection having 10 or less objects, determine if they have the "same" number of objects or different. If different, identify which collection has "less", and which has "more". Strategies include counting and matching.

Tip

 Initially, children can be confused by similar size piles (e.g. 5 & 7). Have one be more than double.

Quick Curriculum Guide K

www.drpaulswan.com.au

#12 Kindergarten Year



The WA Curriculum Says:

Compare collections of objects and describe whether there is more, less, the same or not the same.

What this means

 Given two collections of objects, each collection having 10 or less objects, determine if they have the "same" number of objects or different. If different, identify which collection has "less", and which has "more". Strategies include counting and matching.

Tip

 Initially, children can be confused by similar size piles (e.g. 5 & 7). Have one be more than double.

Quick Curriculum Guide K

www.drpaulswart.com.au 2.



#12 Kindergarten Year



The WA Curriculum Says:

Compare collections of objects and describe whether there is more, less, the same or not the same.

What this means

 Given two collections of objects, each collection having 10 or less objects, determine if they have the "same" number of objects or different. If different, identify which collection has "less", and which has "more". Strategies include counting and matching.

Tip

 Initially, children can be confused by similar size piles (e.g. 5 & 7). Have one be more than double.

Quick Curriculum Guide K

www.drpaulswan.com.au

#12 Kindergarten Year



The WA Curriculum Says:

Compare collections of objects and describe whether there is more, less, the same or not the same.

What this means

 Given two collections of objects, each collection having 10 or less objects, determine if they have the "same" number of objects or different. If different, identify which collection has "less", and which has "more". Strategies include counting and matching.

Tip

 Initially, children can be confused by similar size piles (e.g. 5 & 7). Have one be more than double.

Quick Curriculum Guide K

www.drpaulswart.com.au 2.



#12 Kindergarten Year



The WA Curriculum Says:

Compare collections of objects and describe whether there is more, less, the same or not the same.

What this means

 Given two collections of objects, each collection having 10 or less objects, determine if they have the "same" number of objects or different. If different, identify which collection has "less", and which has "more". Strategies include counting and matching.

Tip

 Initially, children can be confused by similar size piles (e.g. 5 & 7). Have one be more than double.

Quick Curriculum Guide K

www.drpaulswan.com.au 2

#12 Kindergarten Year



The WA Curriculum Says:

Compare collections of objects and describe whether there is more, less, the same or not the same.

What this means

 Given two collections of objects, each collection having 10 or less objects, determine if they have the "same" number of objects or different. If different, identify which collection has "less", and which has "more". Strategies include counting and matching.

Tip

 Initially, children can be confused by similar size piles (e.g. 5 & 7). Have one be more than double.

Quick Curriculum Guide K



#13 Kindergarten Year

The WA Curriculum Says:

Copy and create simple two part patterns.

What this means

Given a pattern, children replicate this identically.
 The repeated section (unit) is made of two parts.



Activity Idea

- Thread or lace materials.
- Act out patterns e.g. jump, jump, clap, jump, jump, clap

Quick Curriculum Guide K

www.droaulswart.com.au

#13 Kindergarten Year

The WA Curriculum Says:

Copy and create simple two part patterns.

What this means

Given a pattern, children replicate this identically.
 The repeated section (unit) is made of two parts.



Activity Idea

- Thread or lace materials.
- Act out patterns e.g. jump, jump, clap, jump, jump, clap

Quick Curriculum Guide K

www.droaulswart.com.au



#13 Kindergarten Year

The WA Curriculum Says:

Copy and create simple two part patterns.

What this means

Given a pattern, children replicate this identically.
 The repeated section (unit) is made of two parts.



Activity Idea

- Thread or lace materials.
- Act out patterns e.g. jump, jump, clap, jump, jump, clap

Quick Curriculum Guide K

www.drpaulswan.com.au

#13 Kindergarten Year

The WA Curriculum Says:

Copy and create simple two part patterns.

What this means

Given a pattern, children replicate this identically.
 The repeated section (unit) is made of two parts.



Activity Idea

- Thread or lace materials.
- Act out patterns e.g. jump, jump, clap, jump, jump, clap

Quick Curriculum Guide K

www.drpaulswarr.com.au 2



#13 Kindergarten Year

The WA Curriculum Says:

Copy and create simple two part patterns.

What this means

Given a pattern, children replicate this identically.
 The repeated section (unit) is made of two parts.



Activity Idea

- Thread or lace materials.
- Act out patterns e.g. jump, jump, clap, jump, jump, clap

Quick Curriculum Guide K

www.drpaulswart.com.au 2

#13 Kindergarten Year

The WA Curriculum Says:

Copy and create simple two part patterns.

What this means

Given a pattern, children replicate this identically.
 The repeated section (unit) is made of two parts.



Activity Idea

- Thread or lace materials.
- Act out patterns e.g. jump, jump, clap, jump, jump, clap

Quick Curriculum Guide K



#14 Kindergarten Year



The WA Curriculum Says:

Use the appropriate language of measurement to describe, compare and order: length, size, mass, height.

What this means

- Use the appropriate language of measurement to describe, compare and order: length, size, mass, height
- Length: long, longer, longest, short, shorter, shortest.
- Size: big, bigger, biggest, small, smaller, smallest.
- Mass: heavy, heavier, heaviest, light, lighter, lightest.
- Height: tall, taller, tallest, short, shorter, shortest.

Activity Idea

Order three pencils from shortest to longest.

Quick Curriculum Guide K.

www.drpaulswarr.com.au

#14 Kindergarten Year



The WA Curriculum Says:

Use the appropriate language of measurement to describe, compare and order: length, size, mass, height.

What this means

- Use the appropriate language of measurement to describe, compare and order: length, size, mass, height
- Length: long, longer, longest, short, shorter, shortest.
- · Size: big, bigger, biggest, small, smaller, smallest.
- Mass: heavy, heavier, heaviest, light, lighter, lightest.
- Height: tall, taller, tallest, short, shorter, shortest.

Activity Idea

· Order three pencils from shortest to longest.

Quick Curriculum Guide K.

www.drpaulswarr.com.au 2



#14 Kindergarten Year



The WA Curriculum Says:

Use the appropriate language of measurement to describe, compare and order: length, size, mass, height.

What this means

- Use the appropriate language of measurement to describe, compare and order: length, size, mass, height
- · Length: long, longer, longest, short, shorter, shortest.
- Size: big, bigger, biggest, small, smaller, smallest.
- Mass: heavy, heavier, heaviest, light, lighter, lightest.
- · Height: tall, taller, tallest, short, shorter, shortest.

Activity Idea

· Order three pencils from shortest to longest.

Quick Curriculum Guide K

www.drpaulswarr.com.au

#14 Kindergarten Year



The WA Curriculum Says:

Use the appropriate language of measurement to describe, compare and order: length, size, mass, height.

What this means

- Use the appropriate language of measurement to describe, compare and order: length, size, mass, height
- Length: long, longer, longest, short, shorter, shortest.
- · Size: big, bigger, biggest, small, smaller, smallest,
- Mass: heavy, heavier, heaviest, light, lighter, lightest.
- · Height: tall, taller, tallest, short, shorter, shortest.

Activity Idea

· Order three pencils from shortest to longest.

Quick Curriculum Guide K

www.drpaulswarr.com.au



#14 Kindergarten Year



The WA Curriculum Says:

Use the appropriate language of measurement to describe, compare and order: length, size, mass, height.

What this means

- Use the appropriate language of measurement to describe, compare and order: length, size, mass, height
- Length: long, longer, longest, short, shorter, shortest.
- Size: big, bigger, biggest, small, smaller, smallest.
- · Mass: heavy, heavier, heaviest, light, lighter, lightest.
- · Height: tall, taller, tallest, short, shorter, shortest.

Activity Idea

· Order three pencils from shortest to longest.

Quick Curriculum Guide K

www.drpaulswarr.com.au

#14 Kindergarten Year



The WA Curriculum Says:

Use the appropriate language of measurement to describe, compare and order: length, size, mass, height.

What this means

- Use the appropriate language of measurement to describe, compare and order: length, size, mass, height
- Length: long, longer, longest, short, shorter, shortest.
- · Size: big, bigger, biggest, small, smaller, smallest.
- · Mass: heavy, heavier, heaviest, light, lighter, lightest.
- · Height: tall, taller, tallest, short, shorter, shortest.

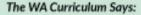
Activity Idea

· Order three pencils from shortest to longest.

Quick Curriculum Guide K



#15 Kindergarten Year



Describe the sequence of familiar events and routines and use the everyday language of time such as morning, afternoon, daytime.

What this means

 Familiar routines could include things like breakfast in the morning, lunch in the middle of the day and dinner in the evening

Activity Idea

An association game where 'breakfast' is linked to morning, 'bedtime' to evening, etc.

Quick Curriculum Guide K

www.drpaulswart.com.au

#15 Kindergarten Year

The WA Curriculum Says:

Describe the sequence of familiar events and routines and use the everyday language of time such as morning, afternoon, daytime.

What this means

 Familiar routines could include things like breakfast in the morning, lunch in the middle of the day and dinner in the evening

Activity Idea

An association game where 'breakfast' is linked to morning, 'bedtime' to evening, etc.

Ouick Curriculum Guide K

www.drpaulswart.com.au



#15 Kindergarten Year

The WA Curriculum Says:

Describe the sequence of familiar events and routines and use the everyday language of time such as morning, afternoon, daytime.

What this means

 Familiar routines could include things like breakfast in the morning, lunch in the middle of the day and dinner in the evening

Activity Idea

An association game where 'breakfast' is linked to morning, 'bedtime' to evening, etc.

Quick Curriculum Guide K

www.drpaulswarr.com.au

#15 Kindergarten Year

The WA Curriculum Says:

Describe the sequence of familiar events and routines and use the everyday language of time such as morning, afternoon, daytime.

What this means

 Familiar routines could include things like breakfast in the morning, lunch in the middle of the day and dinner in the evening

Activity Idea

An association game where 'breakfast' is linked to morning, 'bedtime' to evening, etc.

Quick Curriculum Guide K

www.drpaulswart.com.au



#15 Kindergarten Year

The WA Curriculum Says:

Describe the sequence of familiar events and routines and use the everyday language of time such as morning, afternoon, daytime.

What this means

 Familiar routines could include things like breakfast in the morning, lunch in the middle of the day and dinner in the evening

Activity Idea

An association game where 'breakfast' is linked to morning, 'bedtime' to evening, etc.

Quick Curriculum Guide K

www.drpaulswart.com.au 🐍

#15 Kindergarten Year

The WA Curriculum Says:

Describe the sequence of familiar events and routines and use the everyday language of time such as morning, afternoon, daytime.

What this means

 Familiar routines could include things like breakfast in the morning, lunch in the middle of the day and dinner in the evening

Activity Idea

An association game where 'breakfast' is linked to morning, 'bedtime' to evening, etc.

Quick Curriculum Guide K



#16 Kindergarten Year

The WA Curriculum Says:

Use language words to describe duration and relative duration, such as quick, slow, fast, it takes a long time.

Activity Idea

Look at different sand timers. Classify as taking a 'short' or 'long' time to run out and compare two sand timers together - which is quicker an





Quick Curriculum Guide K

www.drpaulswan.com.au

#16 Kindergarten Year

The WA Curriculum Says:

Use language words to describe duration and relative duration, such as quick, slow, fast, it takes a long time.

Activity Idea

Look at different sand timers. Classify as taking a 'short' or 'long' time to run out and compare two sand timers together - which is quicker an





Quick Curriculum Guide K

www.drpaulswart.com.au

#16 Kindergarten Year

The WA Curriculum Says:

Use language words to describe duration and relative duration, such as quick, slow, fast, it takes a long time.

Activity Idea

Look at different sand timers. Classify as taking a 'short' or 'long' time to run out and compare two sand timers together - which is quicker an





Quick Curriculum Guide K

www.drpaulswam.com.au

#16 Kindergarten Year

The WA Curriculum Says:

Use language words to describe duration and relative duration, such as quick, slow, fast, it takes a long time.

Activity Idea

Look at different sand timers. Classify as taking a 'short' or 'long' time to run out and compare two sand timers together - which is quicker an





Quick Curriculum Guide K

www.drpaulswam.com.au

#16 Kindergarten Year

The WA Curriculum Says:

Use language words to describe duration and relative duration, such as quick, slow, fast, it takes a long time.

Activity Idea

Look at different sand timers. Classify as taking a 'short' or 'long' time to run out and compare two sand timers together - which is quicker an





Quick Curriculum Guide K

www.drpaulswart.com.au

#16 Kindergarten Year

The WA Curriculum Says:

Use language words to describe duration and relative duration, such as quick, slow, fast, it takes a long time.

Activity Idea

Look at different sand timers. Classify as taking a 'short' or 'long' time to run out and compare two sand timers together - which is quicker an





Quick Curriculum Guide K

#17 Kindergarten Year



The WA Curriculum Says:

Use positional language, such as on, under, behind, between.

What this means

Ability to describe the placement an object in relation to another object.

Activity Idea

- Place an object and ask the child where they think it is in relation to another object or objects (in the case of 'between').
- 2. Give verbal instructions about where to place an object e.g. "Put the teddy under the desk".

Oulck Curriculum Guide K.

www.drpaulswart.com.au 2

#17 Kindergarten Year



The WA Curriculum Says:

Use positional language, such as on, under, behind, between.

What this means

· Ability to describe the placement an object in relation to another object.

Activity Idea

- 1. Place an object and ask the child where they think it is in relation to another object or objects (in the case of 'between').
- 2. Give verbal instructions about where to place an object e.g. "Put the teddy under the desk".

Ouick Curriculum Guide K

www.drpaulswart.com.au 2



#17 Kindergarten Year



The WA Curriculum Says:

Use positional language, such as on, under, behind, between.

What this means

Ability to describe the placement an object in relation to another object.

Activity Idea

- 1. Place an object and ask the child where they think it is in relation to another object or objects (in the case of 'between').
- 2. Give verbal instructions about where to place an object e.g. "Put the teddy under the desk".

Quick Curriculum Guide K

www.drpaulswarr.com.au 2

#17 Kindergarten Year



The WA Curriculum Says:

Use positional language, such as on, under, behind, between.

What this means

 Ability to describe the placement an object in relation to another object.

Activity Idea

- 1. Place an object and ask the child where they think it is in relation to another object or objects (in the case of 'between').
- 2. Give verbal instructions about where to place an object e.g. "Put the teddy under the desk".

Quick Curriculum Guide K

www.drpaulswart.com.au 2



#17 Kindergarten Year



The WA Curriculum Says:

Use positional language, such as on, under, behind, between.

What this means

 Ability to describe the placement an object in relation to another object.

Activity Idea

- 1. Place an object and ask the child where they think it is in relation to another object or objects (in the case of 'between').
- 2. Give verbal instructions about where to place an object e.g. "Put the teddy under the desk".

Quick Curriculum Guide K.

www.drpaulswart.com.au 2

#17 Kindergarten Year



The WA Curriculum Says:

Use positional language, such as on, under, behind, between.

What this means

 Ability to describe the placement an object in relation to another object.

Activity Idea

- Place an object and ask the child where they think it is in relation to another object or objects (in the case of 'between').
- 2. Give verbal instructions about where to place an object e.g. "Put the teddy under the desk".

Quick Curriculum Guide K



#18 Kindergarten Year



The WA Curriculum Says:

Recognise names, sort and match basic two-dimensional shapes such as square, triangle and circle.

What this means

- Sorting: given a set of shapes children can take out all of one type.
- Match: physically place two or more of the same shape together.

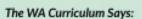
Activity Idea

 Place images of squares, triangles and circles on the floor and ask specific children to stand on a specific shape or colour & shape (e.g. red triangle).

Quick Curriculum Guide K.

www.drpaulswan.com.au

#18 Kindergarten Year



Recognise names, sort and match basic two-dimensional shapes such as square, triangle and circle.

What this means

- Sorting: given a set of shapes children can take out all of one type.
- Match: physically place two or more of the same shape together.

Activity Idea

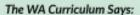
 Place images of squares, triangles and circles on the floor and ask specific children to stand on a specific shape or colour & shape (e.g. red triangle).

Quick Curriculum Guide K.

www.drpaulswart.com.au

2

#18 Kindergarten Year



Recognise names, sort and match basic two-dimensional shapes such as square, triangle and circle.

What this means

- Sorting: given a set of shapes children can take out all of one type.
- Match: physically place two or more of the same shape together.

Activity Idea

 Place images of squares, triangles and circles on the floor and ask specific children to stand on a specific shape or colour & shape (e.g. red triangle).

Quick Curriculum Guide K

www.drpaulswart.com.au

#18 Kindergarten Year



The WA Curriculum Says:

Recognise names, sort and match basic two-dimensional shapes such as square, triangle and circle.

What this means

- Sorting: given a set of shapes children can take out all of one type.
- Match: physically place two or more of the same shape together.

Activity Idea

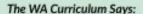
 Place images of squares, triangles and circles on the floor and ask specific children to stand on a specific shape or colour & shape (e.g. red triangle).

Quick Curriculum Guide K

www.drpaulswart.com.au

ૄ

#18 Kindergarten Year



Recognise names, sort and match basic two-dimensional shapes such as square, triangle and circle.

What this means

- Sorting: given a set of shapes children can take out all of one type.
- Match: physically place two or more of the same shape together.

Activity Idea

 Place images of squares, triangles and circles on the floor and ask specific children to stand on a specific shape or colour & shape (e.g. red triangle).

Quick Curriculum Guide K.

www.drpaulswarr.com.au

#18 Kindergarten Year



The WA Curriculum Says:

Recognise names, sort and match basic two-dimensional shapes such as square, triangle and circle.

What this means

- Sorting: given a set of shapes children can take out all of one type.
- Match: physically place two or more of the same shape together.

Activity Idea

 Place images of squares, triangles and circles on the floor and ask specific children to stand on a specific shape or colour & shape (e.g. red triangle).

Quick Curriculum Guide K



#19 Kindergarten Year

The WA Curriculum Says:

Sort, classify and match objects according to attributes, for example colours, sizes and shapes.

What this means

 Moving from a single attribute (colour, shape, size) to multiple attributes e.g. red triangle, large circle etc.

Activity Idea

· Simple sorting with Attribute Blocks



Quick Curriculum Guide K

www.drpaulswan.com.au

#19 Kindergarten Year

The WA Curriculum Says:

Sort, classify and match objects according to attributes, for example colours, sizes and shapes.

What this means

 Moving from a single attribute (colour, shape, size) to multiple attributes e.g. red triangle, large circle etc.

Activity Idea

· Simple sorting with Attribute Blocks



Quick Curriculum Guide K

www.drpaulswan.com.au

#19 Kindergarten Year

The WA Curriculum Says:

Sort, classify and match objects according to attributes, for example colours, sizes and shapes.

What this means

 Moving from a single attribute (colour, shape, size) to multiple attributes e.g. red triangle, large circle

Activity Idea

Simple sorting with Attribute Blocks



Quick Curriculum Guide K

www.drpaulswan.com.au 2

#19 Kindergarten Year

The WA Curriculum Says:

Sort, classify and match objects according to attributes, for example colours, sizes and shapes.

What this means

 Moving from a single attribute (colour, shape, size) to multiple attributes e.g. red triangle, large circle

Activity Idea

Simple sorting with Attribute Blocks



Quick Curriculum Guide K.

www.drpaulswan.com.au 2

#19 Kindergarten Year

The WA Curriculum Says:

Sort, classify and match objects according to attributes, for example colours, sizes and shapes.

What this means

 Moving from a single attribute (colour, shape, size) to multiple attributes e.g. red triangle, large circle etc.

Activity Idea

· Simple sorting with Attribute Blocks



Quick Curriculum Guide K

www.drpaulswan.com.au 2

#19 Kindergarten Year

The WA Curriculum Says:

Sort, classify and match objects according to attributes, for example colours, sizes and shapes.

What this means

 Moving from a single attribute (colour, shape, size) to multiple attributes e.g. red triangle, large circle etc.

Activity Idea

· Simple sorting with Attribute Blocks



Quick Curriculum Guide K



#20 Kindergarten Year

The WA Curriculum Says:

Order objects according to one attribute.

What this means

Select one attribute such as colours, shape, size, length

Activity Ideas

Ask the child to place items in order from smallest to biggest (for example with Rainbow Pebbles).

Tip

Don't worry too much about this - ordering doesn't appear again until Year 2!



Quick Curriculum Guide K.

www.drpaulswan.com.au

#20 Kindergarten Year

The WA Curriculum Says:

Order objects according to one attribute.

What this means

Select one attribute such as colours, shape, size, length

Activity Ideas

 Ask the child to place items in order from smallest to biggest (for example with Rainbow Pebbles).

Tip

Don't worry too much about this - ordering doesn't appear again until Year 2!



Quick Curriculum Guide K.

www.drpaulswan.com.au

#20 Kindergarten Year

The WA Curriculum Says:

Order objects according to one attribute.

What this means

Select one attribute such as colours, shape, size, length

Activity Ideas

Ask the child to place items in order from smallest to biggest (for example with Rainbow Pebbles).

Don't worry too much about this - ordering doesn't appear again until Year 2!



Quick Curriculum Guide K.

www.drpaulswan.com.au 🐍

#20 Kindergarten Year

The WA Curriculum Says:

Order objects according to one attribute.

What this means

 Select one attribute such as colours, shape, size, length

Activity Ideas

 Ask the child to place items in order from smallest to biggest (for example with Rainbow Pebbles).

Don't worry too much about this - ordering doesn't appear again until Year 2!



Quick Curriculum Guide K.

www.drpaulswan.com.au 🐍

#20 Kindergarten Year

The WA Curriculum Says:

Order objects according to one attribute.

What this means

Select one attribute such as colours, shape, size, length

Activity Ideas

Ask the child to place items in order from smallest to biggest (for example with Rainbow Pebbles).

Tip

Don't worry too much about this - ordering doesn't appear again until Year 2!



Quick Curriculum Guide K

www.drpaulswan.com.au 2

#20 Kindergarten Year

The WA Curriculum Says:

Order objects according to one attribute.

What this means

Select one attribute such as colours, shape, size, length

Activity Ideas

Ask the child to place items in order from smallest to biggest (for example with Rainbow Pebbles).

Tip

Don't worry too much about this - ordering doesn't appear again until Year 2!



Quick Curriculum Guide K

#21 Kindergarten Year

The WA Curriculum Says:

Answer simple questions to collect information, such as using yes/no and group items in response to questions such as favourite pets.

Activity Idea

 A quick fruit survey conducted by the teacher: "Do you like __" (yes/no). Teacher informally makes groups of fruit counters according to the responses.



Quick Curriculum Guide K

www.drpaulswan.com.au

#21 Kindergarten Year

The WA Curriculum Says:

Answer simple questions to collect information, such as using yes/no and group items in response to questions such as favourite pets.

Activity Idea

 A quick fruit survey conducted by the teacher: "Do you like __" (yes/no). Teacher informally makes groups of fruit counters according to the responses.



Quick Curriculum Guide K

www.drpaulswan.com.au

#21 Kindergarten Year

The WA Curriculum Says:

Answer simple questions to collect information, such as using yes/no and group items in response to questions such as favourite pets.

Activity Idea

 A quick fruit survey conducted by the teacher: "Do you like __" (yes/no). Teacher informally makes groups of fruit counters according to the responses.



Quick Curriculum Guide K

www.drpaulswan.com.au

#21 Kindergarten Year

The WA Curriculum Says:

Answer simple questions to collect information, such as using yes/no and group items in response to questions such as favourite pets.

Activity Idea

 A quick fruit survey conducted by the teacher: "Do you like __" (yes/no). Teacher informally makes groups of fruit counters according to the responses.



Quick Curriculum Guide K

www.drpaulswan.com.au

#21 Kindergarten Year

The WA Curriculum Says:

Answer simple questions to collect information, such as using yes/no and group items in response to questions such as favourite pets.

Activity Idea

A quick fruit survey conducted by the teacher:
 "Do you like __" (yes/no). Teacher informally makes groups of fruit counters according to the responses.



Quick Curriculum Guide K

www.drpaulswan.com.au

#21 Kindergarten Year

The WA Curriculum Says:

Answer simple questions to collect information, such as using yes/no and group items in response to questions such as favourite pets.

Activity Idea

 A quick fruit survey conducted by the teacher: "Do you like __" (yes/no). Teacher informally makes groups of fruit counters according to the responses.



Quick Curriculum Guide K

